





MARYLA LODGE, REMIAS ROAD, HENDON, NW4 **£475,000** LEASEHOLD

INTRODUCING MARYLA LODGE, A BRAND NEW & STUNNING DEVELOPMENT LOCATED OFF REMAIS ROAD, NW4.

Hendon | 020 8202 1031 | hendon@winkworth.co.uk



for every step...



DESCRIPTION:

Introducing Maryla Lodge, a brand new & stunning development located off Remais Road, NW4.

This is an exquisite brand new two-bedroom apartment ideally situated on a quiet street near Hendon Central Station. Nestled within the sought-after development off Remais Road, NW4, this property offers an array of amenities, including optional off-street parking, convenient bike storage, and a tranquil location that provides residents with added comfort and peace away from the bustling streets.

Step into this captivating apartment and be greeted by a spacious open plan kitchen/living room adorned with a charming farmhouse-style design. The kitchen boasts elegant splashback tiling, integrated appliances, and a gas hob, while offering seamless access to a delightful private terrace, perfect for indulging in relaxation or entertaining guests.

The master bedroom offers ample space, ensuring a comfortable retreat, while a second double bedroom provides versatility for various living arrangements. The modern family bathroom features mosaic style flooring, enhancing the contemporary aesthetic of the apartment.

Benefitting from gas central heating, residents can enjoy cosy warmth throughout the year. Additional advantages include convenient bike storage, the option for off-street parking (available upon request), and plentiful storage solutions to keep belongings organized and clutter-free. Leasehold. Chain free.


To secure an early viewing of this remarkable apartment, please contact Winkworth at 0208 202 1031.

AT A GLANCE

- STUNNING NEWLY BUILT DEVELOPMENT
- TWO BEDROOM APARTMENT
- PRIVATE TERRACE
- PARKING AVAILABLE ON REQUEST
- BIKE STORAGE
- SHORT WALK TO HENDON CENTRAL STATION (NORTHERN LINE)





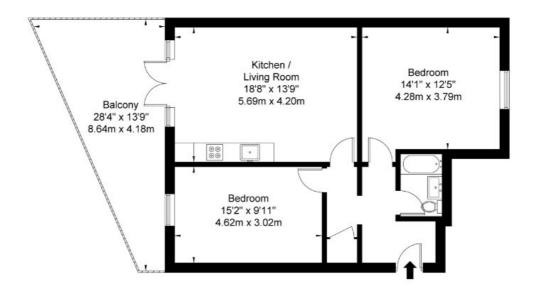




Maryla Lodge, Remias Road, NW4 3BF

Approx. Gross Internal Area = 67.9 sq m / 730 sq ft





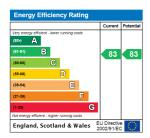
Ref

Copyright PLAN

The Floor plan is not to scale and measurements and areas shown are approximate and therefore should be used for illustrative purposes only. The plan has been prepared in accordance with the RICS code of Measuring Practice and whilst we have confidence in the information produced it must not be relied on. If there is any aspect of particular importance, you should carry out or commission your own inspection of the property.

Copyright @ BLEUPLAN

This floorplan is for illustration purposes only and is not to scale. The position and size of doors, windows, appliances and other features are approximate.



Hendon | 020 8202 1031 | hendon@winkworth.co.uk



for every step...

winkworth.co.uk