





FURZEDOWN ROAD SUTTON, SURREY, SM2

A SPACIOUS THREE BEDROOM **SEMI-DETACHED FAMILY HOME,** WITH A GARAGE AND ATTRACTIVE **REAR GARDEN, SITUATED IN A CONVENIENT AND SOUGHT-AFTER LOCATION**

This bay fronted house is located in a popular treelined road, and situated near to Belmont Village and The Avenue School, as well as Seaton House school in Banstead Road South. Also within easy reach of Sutton Town Centre, with its comprehensive range of shops, Mainline station which provides excellent services to London. The green open spaces of Oaks Park are also close by.







FURZEDOWN ROAD SUTTON SURREY, SM2

The property offers an excellent blend of modern living and original features, and has been beautifully cared for by the current owner.

The ground floor comprises; welcoming entrance hall, dining room to the front with large bay window and feature fireplace, living room with attractive fireplace and bay window incorporating french doors that open into the garden, a modern recently installed new kitchen with some integrated appliances, and a downstairs cloakroom.

The first floor provides two large double bedrooms, with fitted wardrobes in bedroom two, a modern family sized bathroom with separate WC, and a further single bedroom.

Outside, the new contemporary front driveway allows parking for several cars, and access to the garage. The beautiful rear garden, has a patio area, is mainly laid to lawn, as well as a range of mature shrub borders.

BANSTEAD OFFICE

01737 362 362 | banstead@winkworth.co.uk

AT A GLANCE...

- Entrance Hall
- Living Room 15'6"" x 12'4" (4.72m x 3.77m)
- Dining Room 16'10"" x 12'4" (5.13m x 3.77m)
- Kitchen 12'8" x 8'4" (3.86m x 2.54m)
- Downstairs WC
- Bedroom 1 17'3" x 12'4" (5.26m x 3.77m)
- Bedroom 2 12'6" x 12'4" (3.81m x 3.77m)
- Bedroom 3 9'1" x 7' (2.77m x 2.13m)
- Family Bathroom
- Garage 17' x 8'6" (5.18m x 2.60m)
- Rear Garden 70' (21.34m) approx











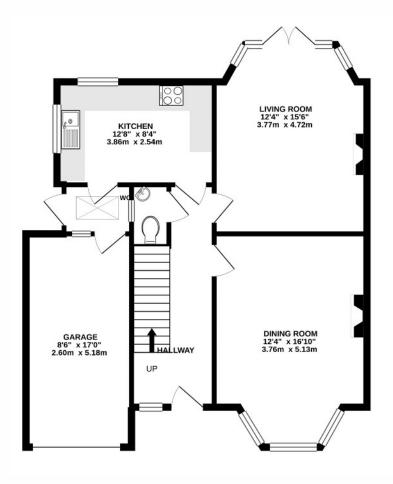


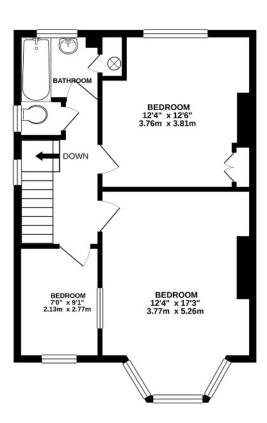


Furzedown Road, Sutton

INTERNAL FLOOR AREA (APPROX.) 1280 sq ft/ 118.9 sq m

Garden extends to 70' (21.34m) approximately



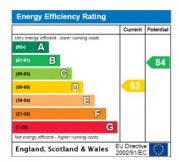


GROUND FLOOR

FIRST FLOOR



Whilst every attempt has been made to ensure the accuracy of this floor plan, measurement of doors, windows, rooms and any other items are approximate and no responsibility is taken for any error, omission or mis-statement. Made with Metropix © 2020.





Under the Consumer Protection Regulations 2008, these Particulars are a guide and act as information only. All details are given in good faith and are believed to be correct at time of printing. Winkworth give no representation as to their accuracy and potential purchasers or tenants must satisfy themselves by inspection or otherwise as to their correctness to their correctness or tenants must satisfy themselves by inspection or otherwise as to their correctness or tenants must satisfy themselves by inspection or otherwise as to their correctness or tenants must satisfy themselves by inspection or otherwise as to their correctness or tenants must satisfy themselves by inspection or otherwise as to their correctness or tenants must satisfy themselves by inspection or otherwise as to their correctness or tenants must satisfy themselves by inspection or otherwise as to their correctness or tenants must satisfy themselves by inspection or otherwise as to their correctness or tenants must satisfy themselves by inspection or otherwise as to their correctness or tenants must satisfy themselves by inspection or otherwise as to their correctness or tenants must satisfy themselves by inspection or otherwise as to their correctness or tenants must satisfy themselves by inspection or otherwise as to their correctness or tenants must satisfy themselves by inspection or otherwise as to their correctness or tenants must satisfy themselves by inspection or otherwise as to their correctness or tenants must satisfy themselves by inspection or otherwise as to their correctness or tenants must satisfy themselves by inspection or otherwise as to their correctness or tenants must satisfy themselves by inspection or otherwise as to their correctness or tenants must satisfy themselves by inspection or otherwise as to their correctness or tenants must satisfy themselves by inspection or otherwise as to their correctness or tenants must satisfy themselves by the correctness or the correctness or the correctness or the correctness or the

Banstead office

100 High Street, Banstead, SM7 2NN 01737 362 362 | banstead@winkworth.co.uk

