

BEDFORD COURT MANSIONS, BEDFORD AVENUE, LONDON, WC1B **£1,300,000** 


A TWO BEDROOM, TWO BATHROOM TOP FLOOR (WITH LIFT) PENTHOUSE- ONE OF SIX PENTHOUSES- IN GOOD CONDITION, WITH EXCELLENT LIGHT AND GOOD VIEWS, FACING SOUTH IN BLOOMSBURY'S PREMIER LATE VICTORIAN MANSION BLOCK.

Lease: 949 years plus a Share of Freehold | Service Charge: £8,500 p/a to include hot water, concierge and sinking fund | Ground Rent: nil | Council Tax Band F, £3,016.19 p/a

West End | 020 7240 3322 | westend@winkworth.co.uk

Winkworth

for every step ....



## **DESCRIPTION:**

Full concierge with access under private licence to use the private gardens of Bedford Square. Bedford Court Mansions is situated close to Tottenham Court Road tube station with the Elizabeth Line, as well as Soho and Covent Garden. The flat is also near LSE, UCL and Kings College, being a perfect location within walking distance of all the amenities of the West End.





for every step ...











for every step ....

.



This floorplan is for illustration purposes only and is not to scale. The position and size of doors, windows, appliances and other features are approximate.



West End | 020 7240 3322 | westend@winkworth.co.uk



for every step ...

## winkworth.co.uk

Winkworth wishes to inform prospective buyers and tenants that these particulars are a guide and act as information only. All our details are given in good faith and believed to be correct at the time of printing but they don't form part of an offer or contract. No Winkworth employee has authority to make or give any representation or warranty in relation to this property. All fixtures and fittings, whether fitted or not are deemed removable by the vendor unless stated otherwise and room sizes are measured between internal wall surfaces, including furnishings.