


WILMOT WAY, BANSTEAD, SURREY, SM7

£850,000 FREEHOLD









A BEAUTIFULLY PRESENTED FIVE BEDROOM SEMI-DETACHED HOUSE THAT OFFERS CONTEMPORARY LIVING, SITUATED IN A SOUGHT AFTER LOCATION WITHIN A SHORT DISTANCE OF BANSTEAD HIGH STREET.

This deceptively spacious family house, has been thoughtfully extended and refurbished in recent years. It is ideally located in a quiet tree lined road just off Banstead High Street, with its selection of restaurants and shops, including Waitrose Supermarket and Marks & Spencer Simply Food.







WILMOT WAY BANSTEAD, SURREY, SM7

The property has been extended and refurbished to a superb standard throughout. The property has an attractive frontage with off street parking for two cars.

The bright and welcoming entrance hall leads into the front reception room with its feature fireplace and attractive bay window, and at the rear the fabulous open plan kitchen/dining area with large conservatory, which provides a bright open feel overlooking the delightful garden. This space is essentially the hub of the house, and is great for a busy family lifestyle. The modern contemporary kitchen, with integrated appliances will be attractive to anyone who spends a lot of time in the kitchen. A downstairs cloakroom completes the ground floor.

The first floor provides two double bedrooms with bay window and fitted wardrobes to the master, a beautifully finished family sized bathroom with bath and separate shower, and a single bedroom.

The second floor (loft conversion) has two further bedrooms with fitted wardrobes, and a well-appointed shower room.

The property also has side access to the rear garden which has a generous patio area adjacent to the house, is mainly laid to lawn, with shrub borders and two garden sheds in the corner.


All in all a superb house in a very convenient location, close to well-regarded schools, both private and state run for all age groups. The area is surrounded by some of Surrey's finest open green belt countryside where fine walks and sporting pursuits such as golf can be enjoyed.

BANSTEAD OFFICE 01737 362 362 | banstead@winkworth.co.uk

AT A GLANCE...

- Entrance Porch
- Hallway
- Open Plan Kitchen/Dining Room 19'9" x 14'11" (6.02m x 4.55m)
- Living Room 17'8" x 13'0" (5.38m x 3.96m)
- Conservatory 19'0" x 11'6" (5.79m x 3.51m)
- Cloakroom
- Bedroom 1 17'9" x 11'9" (5.41m x 3.58m)
- Bedroom 2 14'2" x 11'9" (4.32m x 3.58m)
- Bedroom 3 10'10" x 7'10" (3.30m x 2.39m)
- Family Bathroom 10'10" x 7'8" (3.30m x 2.34m)
- Bedroom 4 12'3" x 11'6" (3.74m x 3.50m)
- Bedroom 5 18'8" x 12'0" (5.68m x 3.66m)
- Shower Room
- Rear Garden 115' (35.05m) approximately







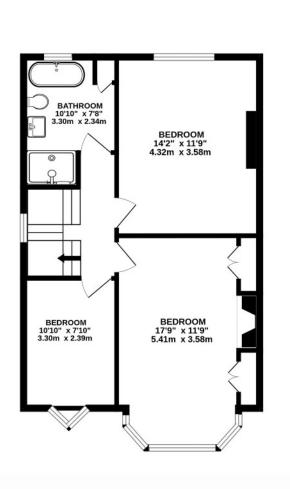


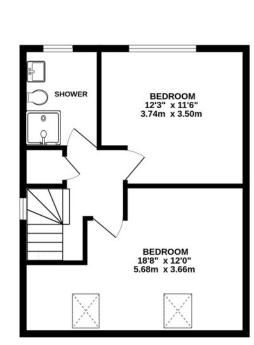








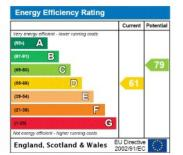




GROUND FLOOR



SECOND FLOOR



Winkworth

Whilst every attempt has been made to ensure the accuracy of this floor plan, measurement of doors, windows, rooms and any other items are approximate and no responsibility is taken for any error, omission or mis-statement. Made with Metropix © 2023.

Wilmot Way, Banstead INTERNAL FLOOR AREA (APPROX.) 1890 sq ft/ 175.5 sq m Garden extends to 115' (35.05m) approx.



Under the Consumer Protection Regulations 2008, these Particulars are a guide and act as information only. All details are given in good faith and are believed to be correct at time of printing. Winkworth give no representation as to their accuracy and potential purchasers or tenants must satisfy themselves by inspection or otherwise as to their correctness. No employee of Winkworth has authority to make or give any representation or warranty in relation to this property.

Banstead office

Winkworth

100 High Street, Banstead, SM7 2NN 01737 362 362 | banstead@winkworth.co.uk

winkworth.co.uk/banstead

See things differently.