## MARLBOROUGH ROAD N19 OFFERS IN EXCESS OF £325,000 LEASEHOLD

## A spacious one bedroom chain-free split level flat, arranged over the second and third (top) floors of a period building in need of updating.





Marlborough Road is located off Holloway Road, nearest tube station being Archway (Northern line) and close to Upper Holloway overground station, good local bus services, shops and Whittington Park. Islington Upper Street & Highbury Corner are served by bus services from Holloway Road in one direction and Highgate in the other.

The flat offers well-proportioned living accommodation and is need of renovation. The flat comprises a reception room, a separate kitchen and a bathroom on the second floor, with a store room/cupboard (with no window) and a bedroom on the top floor above.

TENURE:	125 Years Lease from 25 <sup>th</sup> December 1989
GROUND RENT:	£10 p.α
SERVICE CHARGE:	£823.51pa – Estimated for 2022/23 & inc. an adjustment for actual charge for 2021/22

Council Tax: London Borough of Islington - Council Tax Band: C (£1,612.79 for 2023/24).




















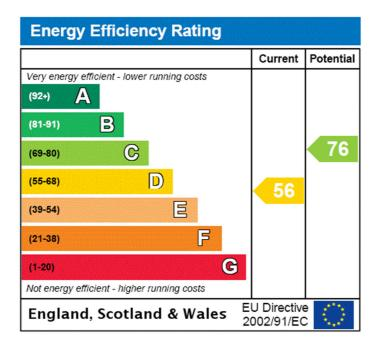




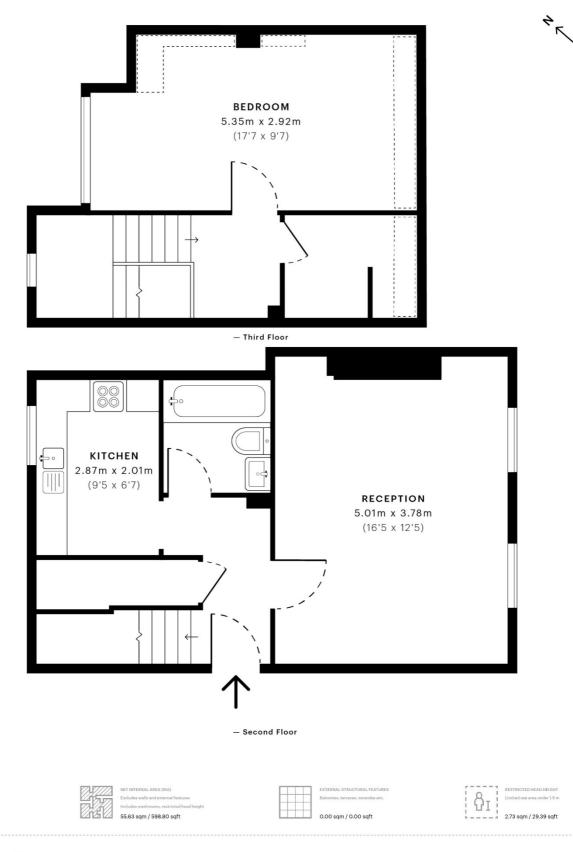


Whilst every attempt has been made in good faith to ensure the accuracy of these details, all data shown including the floorplan, are an interpretation for illustrative purposes only and should be used as a general outline for guidance only and is/are not to scale. Any areas, measurements or distances quoted are approximate and should not be relied upon to value a property or be the basis of any sale or let. Any intending purchaser should satisfy themselves by inspection, searches, enquires and full survey as to the correctness of each statement contained within these particulars and are not to be relied upon as a statement or representation of fact. No responsibility is taken for any error, omission, mis-statement or use of data shown. Please note the floor plan has been carried out by an independent company.

The agent has not tested any apparatus, equipment, fixtures & fittings or services and so cannot verify that they are in working order or fit for the purpose. A buyer is advised to obtain verification from their solicitor or surveyor. These details may depict items that are not for sale or included in the sale of the property. Please note that we have not checked the situation with regards to planning consents, building regulation consents and any other relevant consent relating to this property, therefore any interested applicant should carry out their own enquiries with the appropriate parties and/or authorities. These particulars do not form part of any contract and all properties are offered subject to contract. Buyers are advised that we have not read the full terms and conditions of the lease and buyers are advised to request their solicitors' to approve the lease at an early stage of the transaction.



62.75 sqm / 675.44 sqft



im spec\* (∢ Verified ♥

GROSS INTERNAL AREA (GI The footprint of the property

62.75 sqm / 675.44 sqft



Spec Verified floor plans are produced in accordance with Royal Institution of Chartered Surveyors' Property Measurement Standards. Plots and gardens are illustrative only and excluded from all area calculations. Due to rounding, numbers may not add up precisely. All measurements shown for the individual room lengths and widths

are the maximum points of measurements captured in the scan.

 IPMS 38 RESIDENTIAL
 58.04 sqm / 624.74 sqft

 IPMS 3C RESIDENTIAL
 55.78 sqm / 600.41 sqft