





SHEPHERDESS WALK, LONDON, N1 £2,250,000

A TRULY SUBLIME, THREE BEDROOM WAREHOUSE CONVERSION WITH SENSATIONAL ROOF TERRACE IN ISLINGTON.

Clerkenwell | 020 7405 1288 | clerkenwell@winkworth.co.uk





DESCRIPTION:

The property is one of only a handful of unique flats set within the sought-after Shepherdess Walk Building, a collection of bespoke apartments in a characterful Victorian warehouse conversion.

















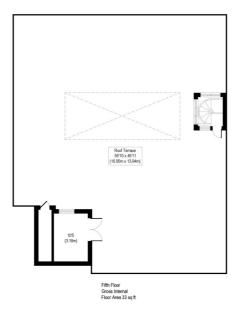


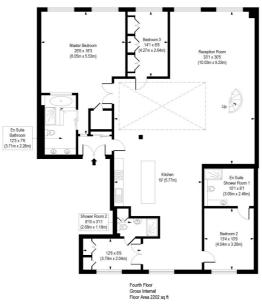
Winkworth

Shepherdess Walk, N1

Approx. Gross Internal Floor Area 2235 sq. ft / 207.65 sq. m

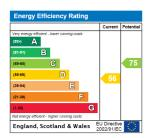






COMPLIANT WITH RICS CODE OF MEASURING PRACTICE Floorplan is for illustrative purposes only and is not to scale. Every attempt has been made to ensure the accuracy of the floorplan shown, however all measurements, fixtures, fittings and data shown are an approximate interpretation for illustrative purposes only. Liability for errors, omissions or opinicative purposes and the proper purpose of the purpose of t

This floorplan is for illustration purposes only and is not to scale. The position and size of doors, windows, appliances and other features are approximate.



Clerkenwell | 020 7405 1288 | clerkenwell@winkworth.co.uk

